Explorer 80 Series

User Guide

Contents

What's in the box 3
Headset overview 4 Be safe 4
Pair 5 Get paired 5 Pair mode 5
Basics 6 Answer or end a call 6 Adjust the volume 6 Mute 6 Redial 6 Voice control 6 Change language 6 Pair mode 6
Charge and fit 7 Charge 7 Adjust the fit 7
Headset Features 8 Music and more 8 Decipher the lights 8 Voice prompts 8 DeepSleep mode 8 Install the app 8
Specifications 9
Support 10

What's in the box

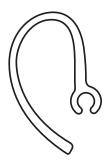
Headset



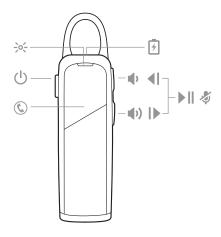
USB charge cable



Optional earloop



Headset overview



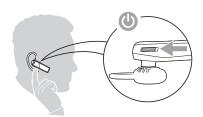
->o(-	Headset LED (indicator light)
(l)	Power button
©	Call button
7	Charge port
•	Volume down
u(1)	Volume up
4 I	Track back
l ▶	Track forward
▶II	Play/pause
4	Mute

Be safe

Please read the safety guide for important safety, charging, battery and regulatory information before using your new headset.

Pair

Get paired



- 1 Wearing your headset, power it on.
- The first time you do, you will be prompted to select your language from a set of three options.*

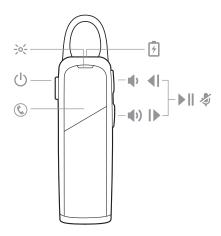
 NOTE *Language selection not available in Europe, Russia and Africa.
- When completed, you will hear "pairing;" go to the "settings" menu on your phone to connect to your headset.
- 4 Activate Bluetooth® on your phone and set it to search for new devices.
 - iPhone Settings > Bluetooth > On*
 - Android Settings > Bluetooth: On > Scan for devices*
 NOTE * Menus may vary by device.
- Select "PLT E80 Series."
 If necessary, enter four zeros (0000) for the passcode or accept the connection.

Once successfully paired, you hear "pairing successful" and the indicator of light stops flashing.

Pair mode

While wearing your headset, power it on. Press and hold the Call © button until you hear "pairing." You can pair up to 2 devices to your headset.

Basics



Answer or end a call Tap the Call © button.

Adjust the volume Tap the Volume up ♠) or Volume down ♠ button.

Mute During a conversation, press both the Volume up ♠) and Volume down ♠ buttons for 2 seconds

until you hear "mute on" or "mute off."

Redial Double-tap the Call © button to call the last number you dialed.

Voice control Siri, Google Now[™], Cortana Press the Call © button for 2 seconds and wait for the phone prompt

to activate voice dialing, search, and other smartphone voice controls.

Change language Reselect the headset language at any time by putting your headset into pair mode.*

NOTE *Language selection not available in Europe, Russia and Africa.

Pair mode While wearing your headset, power it on. Press and hold the Call © button until you hear "pairing."

You can pair up to 2 devices to your headset.

Charge and fit

Charge

It takes 2 hours to fully charge the headset; the indicator $\frac{1}{2}O_{k}^{2}$ light turns off once charging is complete.

Adjust the fit

The universal-fit eartip has a thin loop that bends to gently tuck into the contours of either ear. To adjust the fit, you can rotate the eartip on the headset or add the optional clip-on earloop.







Headset Features

Music and more

Listen to your music, podcasts, navigation and other streaming audio on your headset.

Play or pause audio

Press both Volume buttons at the same time.

Skip to next track

Press the Volume up • button for 2 seconds.

Play previous track

Press the Volume down

◆ button for 2 seconds to restart current track. Press the button twice (each button press 2 seconds) to go to previous track.

Decipher the lights

Your headset has an indicator light of that flashes in response to a change in status or after a button press.

Some examples of what you will see are:

- Solid red until charging complete and then solid blue
- · Flashing red and blue during pairing
- Double red flash when battery low
- Double blue flash at incoming call

Voice prompts

Your headset tells you about status changes. For example:

"Power on"

"Pairing successful"

"Phone 1 connected"

"Talk time (x) hours"

"Mute on"

"Answering call"

"Recharge headset"

DeepSleep mode

If you leave your headset powered on but out of range of your paired phone for more than 90 minutes, your headset will conserve its battery power by entering into a DeepSleep® mode.

Once back in range with your phone, press any button to exit DeepSleep mode. If your phone is also ringing, tap the Call © button again to answer your call.

Install the app

Get the most from your headset by installing our free mobile app, Plantronics Hub for iOS/ Android. Explore all of your headset's features, view instructions, and contact Plantronics support easily from your smartphone.

plantronics.com/apps





Specifications

Talk Time	Up to 11 hours	
Standby Time	Up to 16 days	
Operating Distance (Range)	Up to 33 feet (10 meters) from phone or table, Class II	
Headset Weight	8.2 grams	
Charge Connector	Micro USB charging	
Battery Type	Rechargeable non-replaceable lithium ion polymer	
Charge Time (Maximum)	2 hours for full	
DeepSleep mode	Provides up to 180 days	
Power Requirements	5V DC – 150 mA	
Bluetooth Version	Bluetooth v3.0	
Bluetooth Profiles	Hands-Free Profile v1.6 (HFP), Headset Profile v1.2 (HSP), Simple Secure Pairing (SSP)	
Moisture Protection	No	
Operating Temperature	32°F - 102°F (0 - 40°C)	
Storage Temperature	32°F - 102°F (0 - 40°C)	
Charging Temperature	32°F - 104°F (0 - 40°C)	

Support

EN 0800 410014	FI 0800 117095	NO 80011336
		00011330
AR	FR	PL
+44 (0)1793 842443*	0800 945770	+44 (0)1793 842443*
cs	GA	РТ
+44 (0)1793 842443*	1800 551 896	800 84 45 17
DA	HE	RO
80 88 46 10	+44 (0)1793 842443*	+44 (0)1793 842443*
DE	HU	RU
Deutschland 0800 9323 400	+44 (0)1793 842443*	8-800-100-64-14
Österreich 0800 242 500 Schweiz 0800 932 340		+44 (0)1793 842443*
EL	IT	SV
+44 (0)1793 842443*	800 950934	0200 21 46 81
ES	NL	TR
900 803 666	NL 0800 7526876	+44 (0)1793 842443*
	BE 0800 39202	
	LUX 800 24870	

For warranty details, go to plantronics.com/warranty.

NEED MORE HELP?

plantronics.com/support



Plantronics BV Plantronics, Inc. 345 Encinal Street South Point Building C Santa Cruz, CA 95060 Scorpius 140

United States 2132 LR Hoofddorp, Netherlands

Patents: US 9,264,792; D717,771; patents pending.

206921-06 (04.16)

^{© 2016} Plantronics, Inc. DeepSleep and Plantronics are trademarks of Plantronics, Inc. registered in the US and other countries. Explorer, Find MyHeadset, Plantronics Hub and PLT are trademarks of Plantronics, Inc. Bluetooth is a registered trademark of Bluetooth SIG, Inc. and any use by Plantronics is under license. Apple, the Apple logo, iPhone, and Siri are trademarks of Apple Inc., registered in the U.S. and other countries. All other trademark are the property of their respective owners.